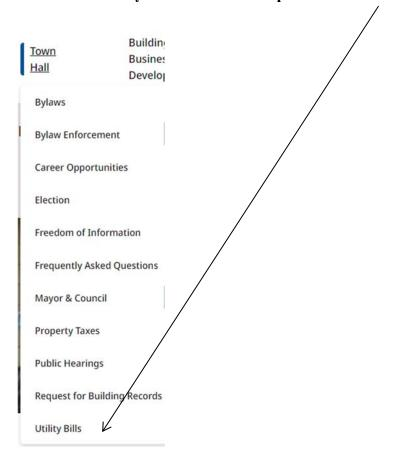
<u>How to Register for Online Services – Utility Billing</u>

1. Visit the Town of Oliver's website www.oliver.ca and choose the "Town Hall" tab.



2. Choose "Utility Bills" from the dropdown menu.





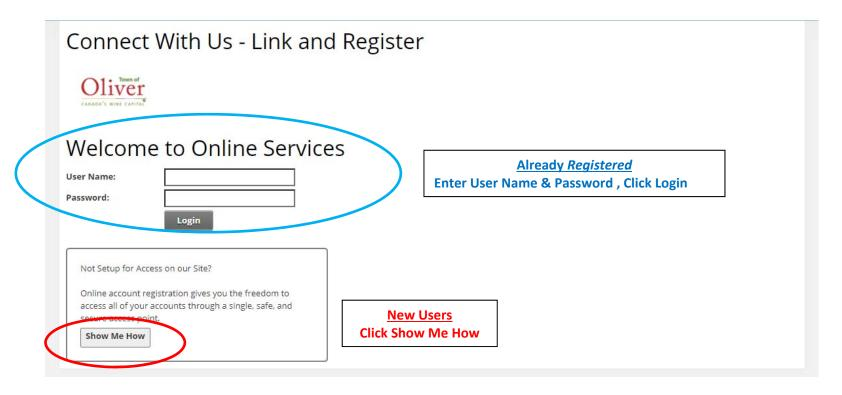
4. Click on the Link and Register

The Welcome to Online Services registration page will display.

- > If you are already registered, you can login by entering your user name and password then click "Login".
- > If you are a new user and registering for the first time, click the "Show Me How" button.

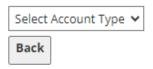






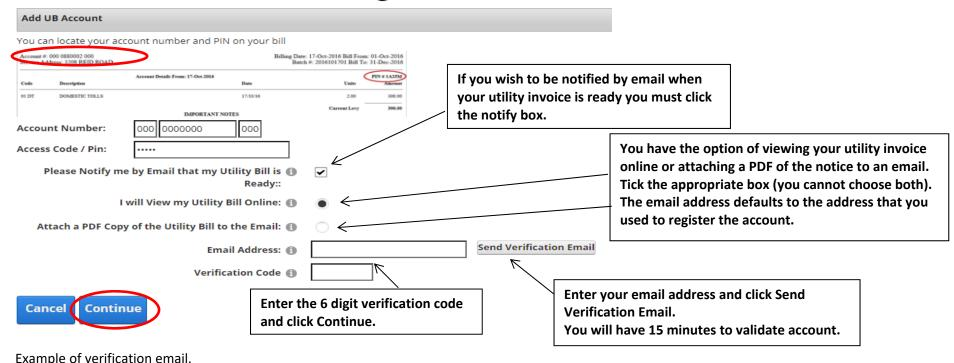
5. The Connect With Us – Link and Register screen will appear. Use the drop arrow and select UB-Utility Billing as the account type.

Connect With Us - Link and Register What type of Account are you trying to add?



6. Enter all 13 digits of your utility account number and your PIN.

Connect With Us - Link and Register



Verify your Online Account Indox x
e-services@oliver.ca to me =
You need to validate your online account within 15 minutes of this email. You may request a new link on your profile page by editing your utility account, confirming your account information and click on send verification code.
Verification Code: xxxxxx
7. For New Users - Choose a user name, email address and a password (the password must be at least 7 characters). Click "Save". You will receive an email confirming your user name. <u>Please keep this for your records.</u>
Just a couple more steps to setup your personal access account for the site.
User Name:
Email Address:
Password:
Confirm Password:

Back

Save

Example of New User email

From: SuperUser Account [mailto:e-services@oliver.ca]

Sent: December 21, 2020 10:57 AM

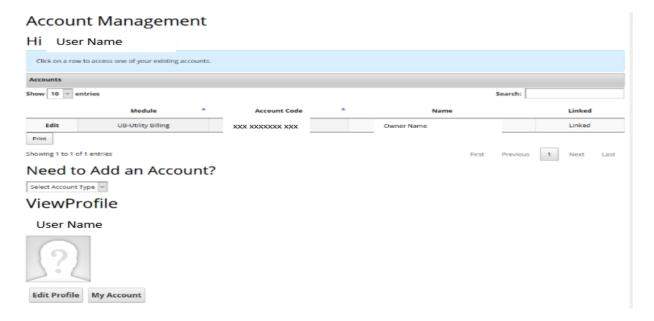
To: Finance Department <e-services@oliver.ca> Subject: Town of Oliver New User Registration

Dear "UserName", Pleased be advised that you have now been added as a registered user to the Town of Oliver's Online Services. message in a safe location for future reference. Portal Website Address: tooweb01:9191 Username: "user name"

Be sure to save this

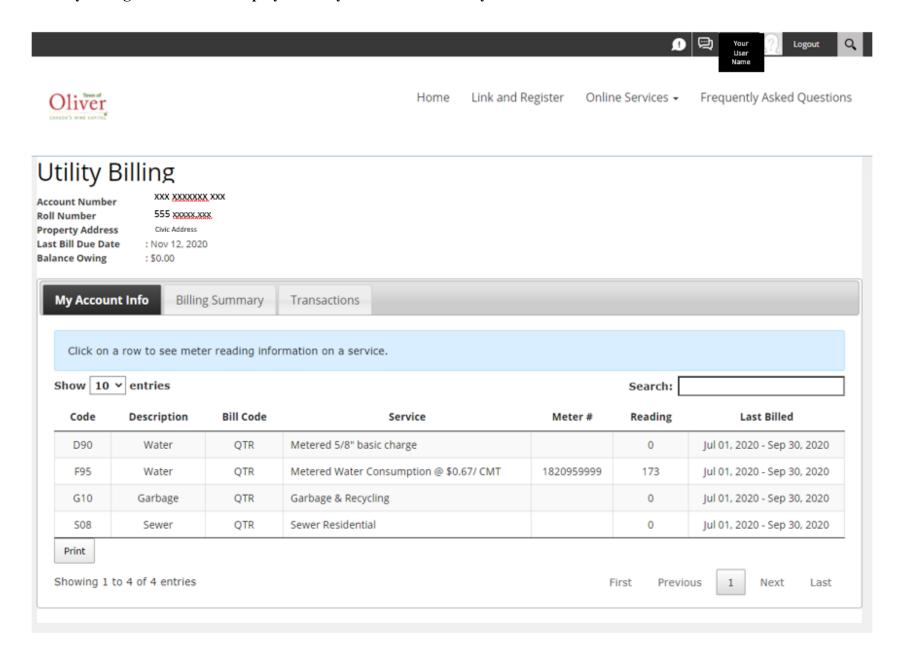
If you have any difficulties, please contact the Finance Department at 250-485-6203 or at finance@oliver.ca. Town of Oliver

8. Once registered you will see your utility account displayed and that it is linked.

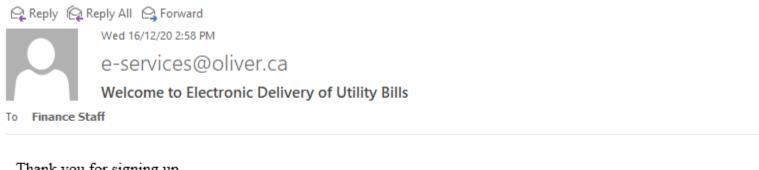


- > If you have more than one property you can add another account by clicking "need to add an account."
- > If you would like more than one owner to have access to your utility account, they can set up their own user name and password.

9. Utility billing details will be displayed once you click on the utility account.



10. You will receive notification that you have registered for Online Services.



Thank you for signing up.

Please contact the Finance Department at finance@oliver.ca or call (250)485-6203 if you have any questions.

Please do not reply to this message.

- 11. If you have chosen to receive your utility invoice by email, you will receive a notification when your notice is ready (after the utility invoices have been printed) with a link to open the notice.
- 12. You will now see your login name at the top right hand corner as well as the log out.



13. Click log out to leave your Online Services account. If any questions please contact the Finance Department at finance@oliver.ca or 250-485-6200.